

### **HIGHLIGHTS**

### 2,500 REMAINING ENGINE HOURS

ALWAYS HANGERED

\_\_\_\_

**COMPLETE LOGBOOKS** 

#### AIRFRAME

**TOTAL TIME SINCE NEW** 5,781.1 Hours (As of December 2018)

TOTAL LANDINGS SINCE NEW 5,157 Landings
ENTRY INTO SERVICE DATE Oct. 1998

HOME BASE Hermosillo Sonora México

PROGRAM COVERAGE None

MAINTENANCE TRACKING CESCOM

CERTIFICATION DGAC XA-LVV

#### **ENGINES**

Left Engine Right Engine

DESCRIPTION Pratt & Whitney PW530A

SERIAL NUMBER(S)DA0119DA0121TOTAL HOURS SINCE NEW5,648 Hours5,501 HoursTOTAL CYCLES SINCE NEW5,141 Cycles5,041 CyclesHSI DUE/OVERHAUL DUEHSI 2,000 hrs / OH 4,000 hrs

PROGRAM COVERAGE None



#### **AVIONICS**

Type of Unit	Quantity	Description
EFIS (Electronic Flight Instrument System)	Triple	Honeywell Primus 1000
FMS (Flight Management System)	Single	Honeywell GNS-XLS
GPS (Global Positioning System)	Single	Honeywell GNS-XLS
CDU (Control Display Unit)	Single	Honeywell GNS-XLS
ADC (Air Data Computer)	Dual	Honeywell AZ-850
NAV (Navigation Radio)	Dual	Bendix King KN-53
DME (Distance Measuring Equipment)	Dual	Bendix King KDI572
ADF (Automatic Direction Finder)	Single	Bendix King KR-87
A/P (Autopilot)	Single	Honeywell PC-400
VHF COM (Very High Freq. Communication)	Dual	Bendix King KY-196A
RADAR	Single	Primus Color W P-880
RADAR ALT (Radar Altimeter)	Single	Collins AIT55B
XPNDR (Transponder)	Dual	Bendix King KT-70
GPWS (Ground Proximity Warning System)	Single	Honeywell MK-VII
TCAS (Traffic Collision Avoidance System)	Single	Honeywell CAS66A
CVR (Cockpit Voice Recorder)	Single	Fairchild A2005
ELT (Emergency Locator Transmitter)	Single	Artex C-406

#### **ENTERTAINMENT**

DISPLAY/TV MONITOR(S) One

One (1) On Board Display Unit

#### MAJOR INSPECTION STATUS

Inspection	Last performed	Next due
PHASE 1,2,3 & 4	JULY 2018	JULY 2020
PHASE 5	JULY 2016	JULY 2019
PHASE B	5,732 hrs	5,882 hrs
PHASE 12	5,266 hrs	5,866 hrs

#### **NAVIGATION & COMPLIANCE**

RVSM

#### WEIGHTS

GROSS WEIGHT (RAMP)	14,800 lbs
MAX ZERO FUEL WEIGHT	11,300 lbs
MAX TAKEOFF WEIGHT	14,800 lbs
EMPTY WEIGHT	9,002 lbs
MAX LANDING WEIGHT	13,500 lbs
CURRENT BASIC OPERATING WEIGHT	9 342 lbs



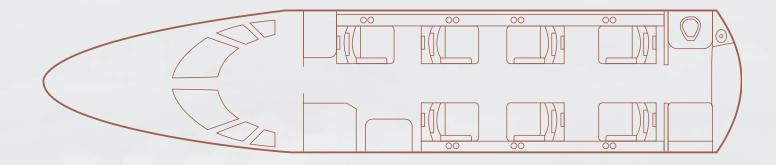
#### INTERIOR

	Description
NUMBER OF PASSENGERS	(8) Eight Passengers
GALLEY LOCATION	Fwd Cabin
LAVATORY LOCATION(S)	Aft Cabin, Belted Lav
LAST REFURBISHED DATE	Original / Partial Refurbished in 2014 Side Panels, Armrest.
GALLEY EQUIPMENT:	
OTHER NOTABLE FEATURES	Portable Coffee Deposit


#### **EXTERIOR**

BASE PAINT COLOR(S)
STRIPE COLOR(S)
LAST PAINTED DATE


Overall Matterhorn White Dark Blue Stripes Original







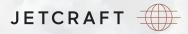




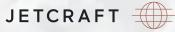




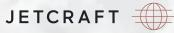












INFO@JETCRAFT.COM +1 919 941 8400 JETCRAFT.COM

